

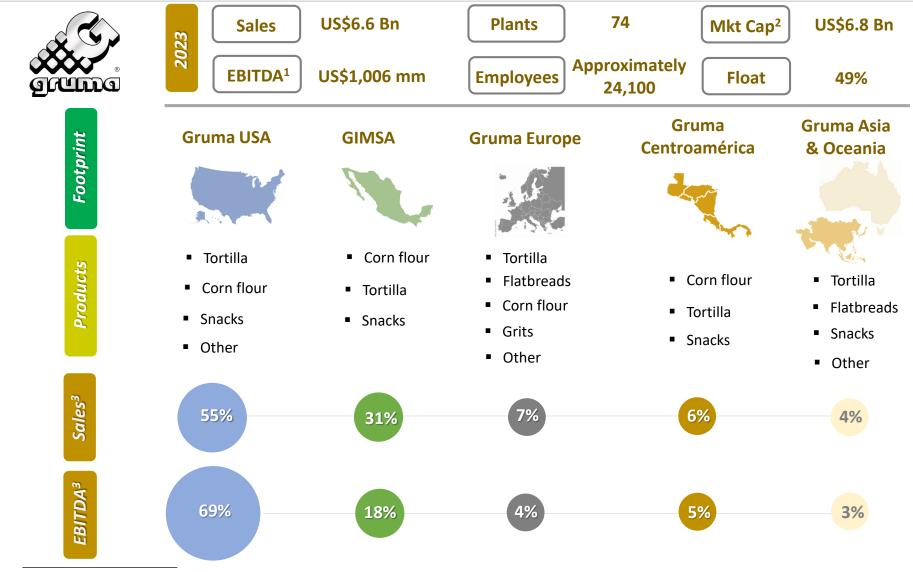
Investor Presentation

^{1st} Quarter 2024





GRUMA is the World's Largest Corn Flour and Tortilla Producer with a Global Reach



¹ EBITDA = Operating income + depreciation, amortization and impairment of long-lived assets +(-) expenses (income) unrelated to core business operations

² As of March 31st 2024

³ 1Q24 LTM Data

Strong Brand Awareness and Consumer Loyalty



Driving Growth and Innovation in Health–Oriented Consumer Segments

Health – Oriented Consumer Trend

- Consumer awareness for healthier food has increased popularity for alternatives in typical dishes and snacks
- Consumers replacing breads with wraps
- Increased popularity of healthier snack options, such as gluten-free organic corn chips




To satisfy these megatrends, GRUMA offers a line of healthier alternatives, such as:

 As a result, our healthier product lines are generating low double-digit sales growth





New Launches, Dynamic Merchandizing Enhance Sales of Value-Added Higher Margin Products

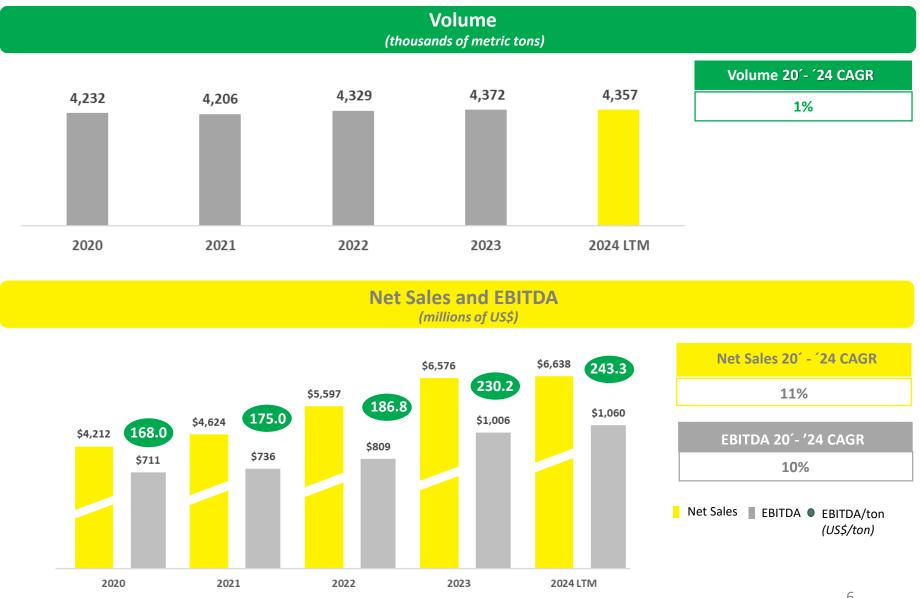


Low-calorie corn tortillas






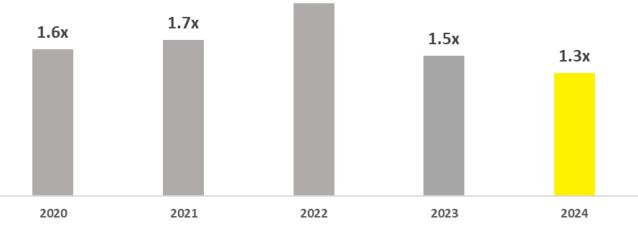
Consistent Growth in Net Sales and Profitability Driven by Continuous Innovation with a Global Reach...



...While a Healthy Capital Structure Reflects a Disciplined Approach to Debt Management







7

The Company Enjoys a Healthy Debt Maturity Profile, Where 73% of Debt is Dollar-Denominated, Backed by its U.S. Operations

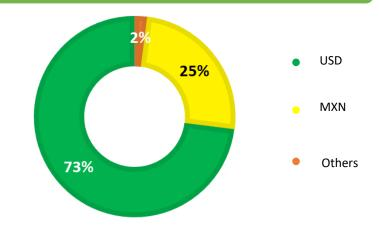
Debt Outstanding Maturity Schedule¹ (US\$ mm)

	Rate	2024	2025	2026	2027	2028	2029	Total
			LOLU	LULU	LULI	2020	2023	
Senior Notes 2024	Fixed 4.875%	400.0						400.0
Scotiabank Club Loan 2021	SOFR + 1.11%			200.0				200.0
Scotiabank Term Loan 2019	Fixed 2.79%		250.0					250.0
Scotiabank Term Loan 2020	SOFR + 1.00%				125.0			125.0
BBVA Club Loan 2023	SOFR + 1.30%					140.0		140.0
Cebures Gruma21 (MXN \$2,000)	Fixed 7.00%					119.9		119.9
Cebures Gruma22 (MXN \$4,500)	TIIE + 0.29%				269.8			269.8
Other:								
EUR	0.98%	11.6	9.7	9.7	0.0	0.0	0.0	31.1
TOTAL	6.32% (avg.)	411.6	259.7	209.7	394.8	259.9	0.0	1,535.8
(1)								

(As of March 31, 2024)

⁽¹⁾The US\$366 million related to leases are not included on the above debt figures.

Debt by Currency Composition

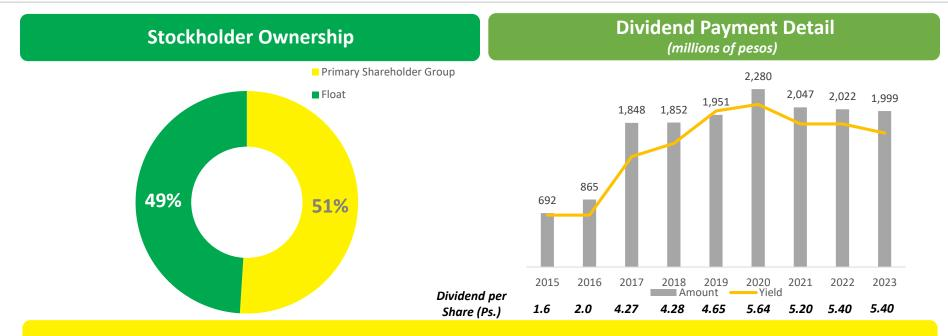


Debt Maturity Schedule (US\$ mm)



¹ The US\$366 mm related to leases are not included on the above debt figures.

GRUMA Keeps Improving its Results, with Higher-Cash Generation

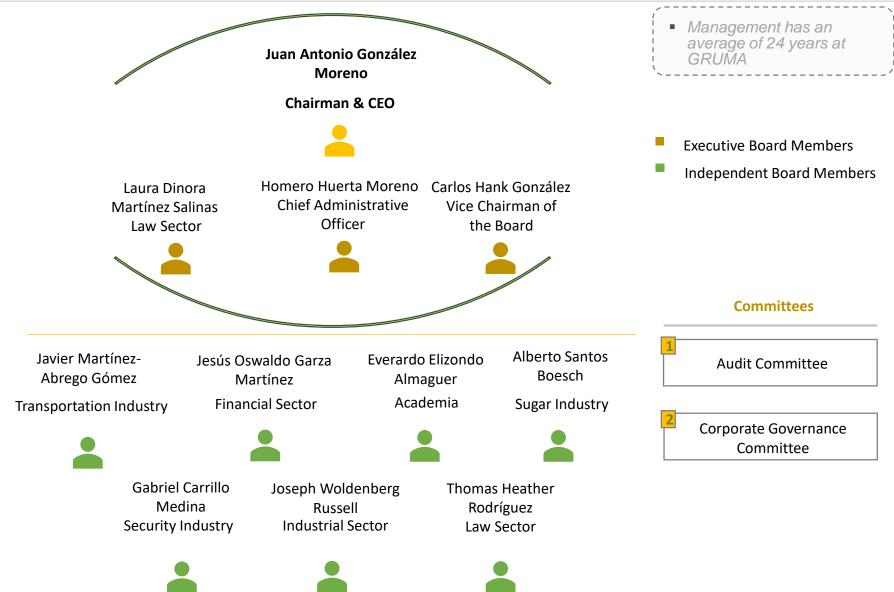


...and a Share Buyback Program for the Benefit of its Shareholders

	2020	2021	2022	2023 20	024 – To Date ⁽¹⁾
Shares Repurchased (mm)	15.8	16.3	10.7	1.2	4.4
Shares Repurchased (%)	3.9%	4.1%	2.9%	0.3%	1.2%
Total Repurchase (mm usd)	US\$150	US\$186	US\$130	US\$19.4	US\$78.3
GRUM	A has started re	epurchasing s	hares in line v	vith their annu	al budget

¹ As of April 18, 2024.

Corporate Governance

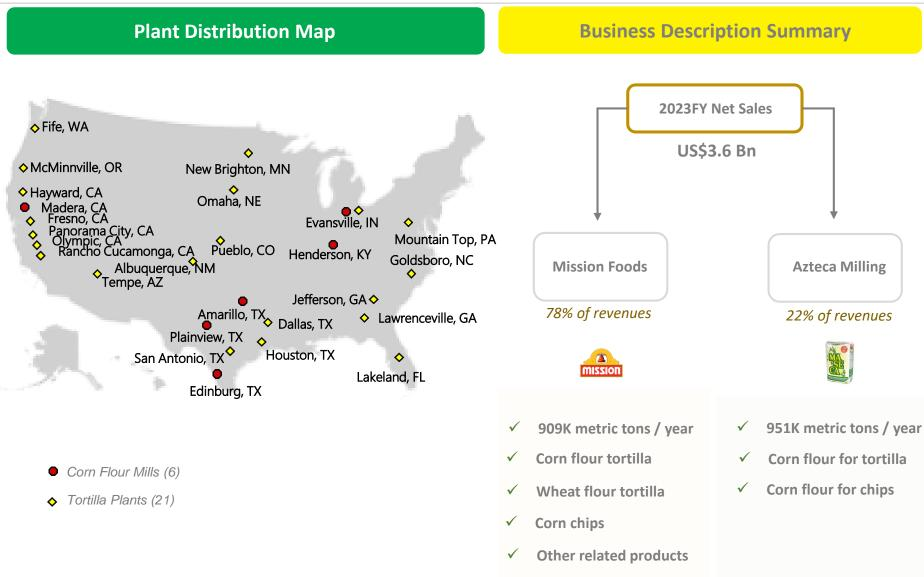




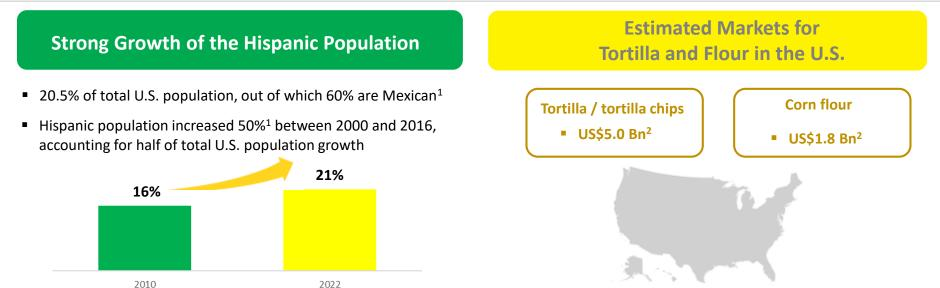


United States

Gruma USA is the Largest Subsidiary and the Leading Corn Flour and Tortilla Producer in the United States...



...With Clear and Solid Drivers of Growth in Both of our Main Markets of Focus in the United States



Popularity of Mexican Food and Versatility of our Products



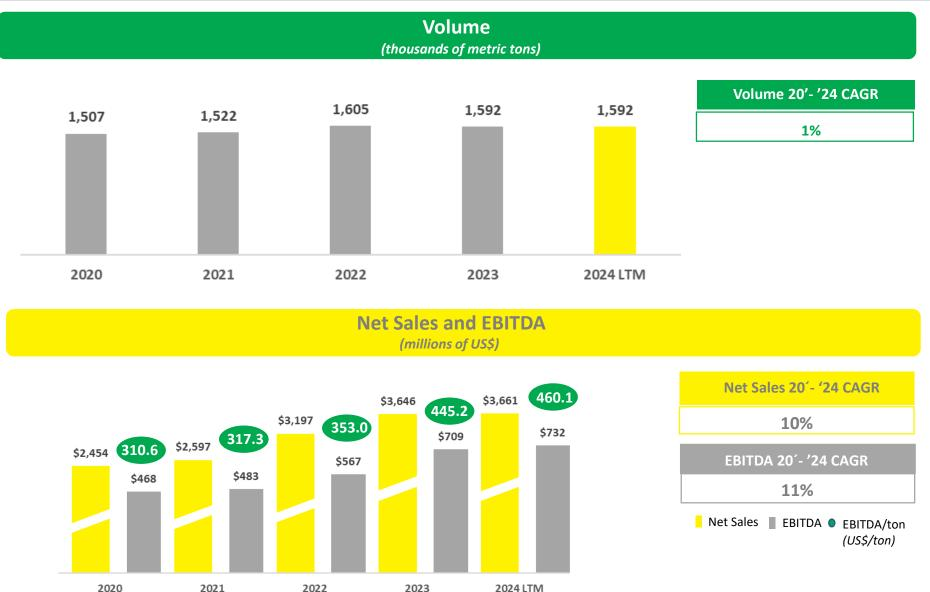
- The number of Mexican food restaurants continues to grow
- More restaurants are featuring Mexican dishes in their menus
- Non-Hispanics account for the majority of Mexican food service purchases

- Adoption of tortillas in non-Mexican dishes (wraps)
- Wraps, burritos, tacos, quesadillas, nachos, etc. becoming mainstream foods

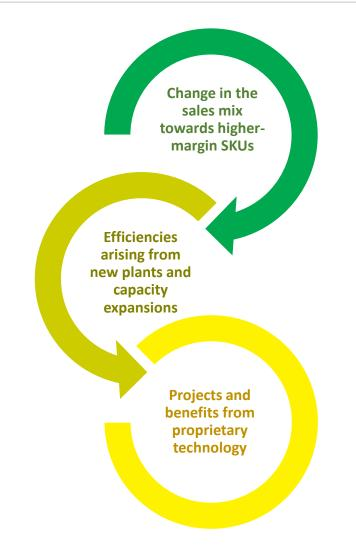


¹ United States Census Bureau, updated in 2022 ² Company estimates

Greater Brand Awareness, in Addition to a Richer Product Mix, Has Resulted in Improved Volumes and Profitability



Gruma USA Expects Continued Margin Improvement Based Principally on:



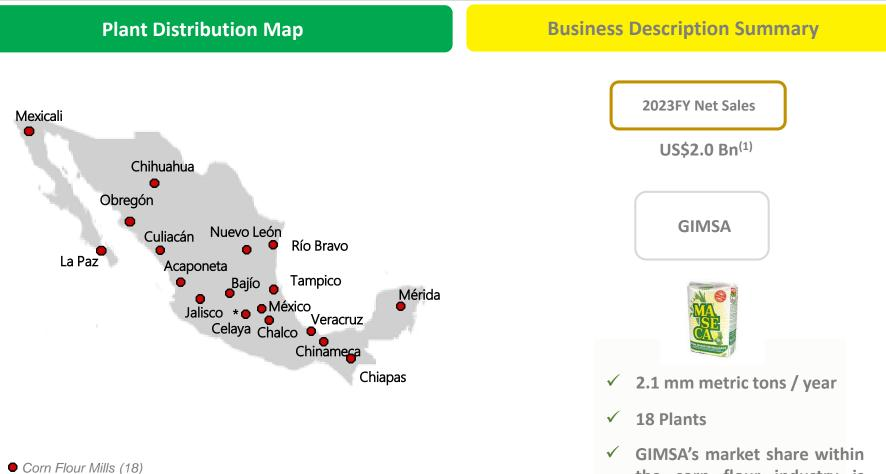
- Healthier alternatives
- More value-added products
- Smaller product count per package
- Continuation with our policy of building plants close to markets with high demand or in markets where we want to expand our footprint
- This guarantees the quality of our products, which is an imminent strategic priority





GIMSA

GIMSA is GRUMA's Second Largest Subsidiary and the Leader of the Corn Flour Industry in Mexico



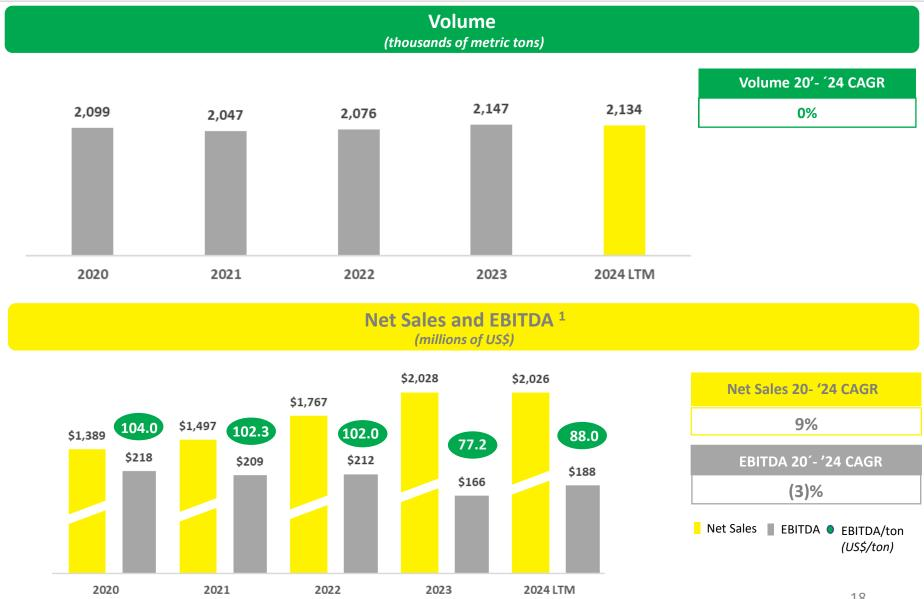
* Temporarily Closed

the corn flour industry is

approximately 74%

¹ Convenience translation at an exchange rate of Ps. 16.8935 /dollar as of December 31, 2023.

GIMSA's Stable Volume Generation Has Given GRUMA a Strong Foundation for Its Global Operation

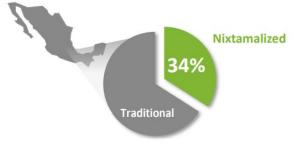


¹ Convenience translation at an exchange rate of Ps.16.6780/dollar as of March 31, 2024.

Expectations of GIMSA's Results are Based on...

Transition from the traditional method to the nixtamalized corn flour method of making tortillas and other corn-based products, as the primary opportunity for increased nixtamalized corn flour sales, particularly in Mexico

Stability of its operations arising from the defensive nature of its products, not impacted by economic or political matters





















Europe



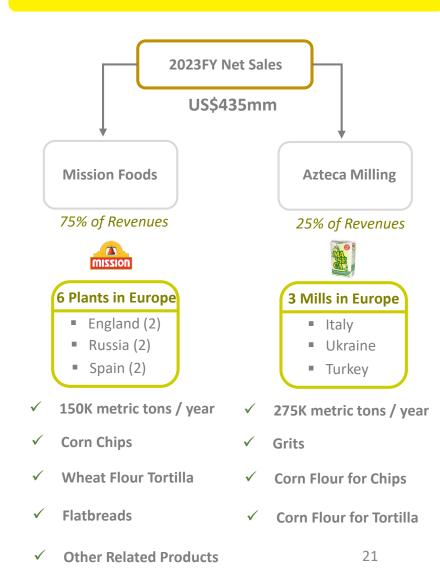
Gruma Europe is the Company's Third Largest Subsidiary, Focused Mainly on the Tortilla Business

Plant Distribution Map

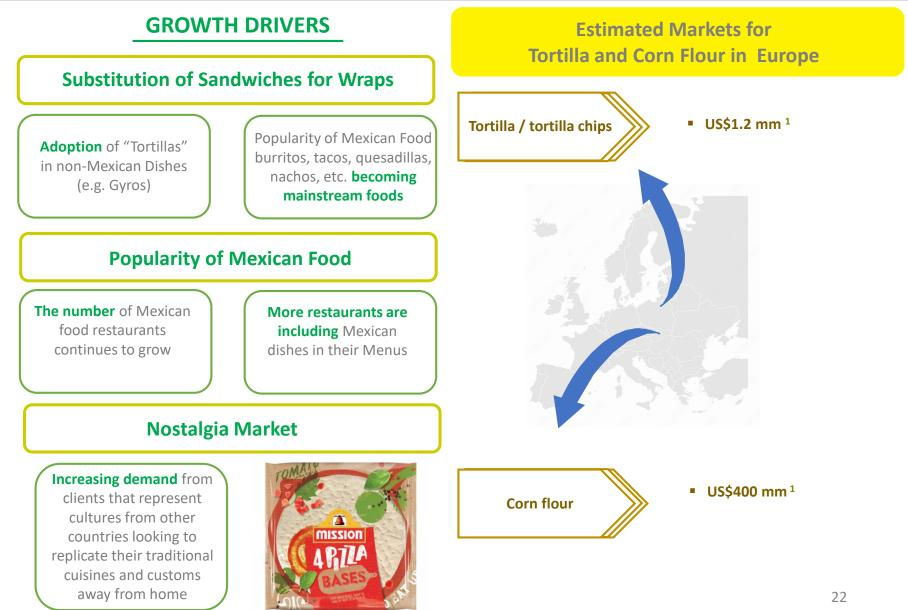


- Corn Flour Mills (3)
- ♦ Tortilla Plants (6)

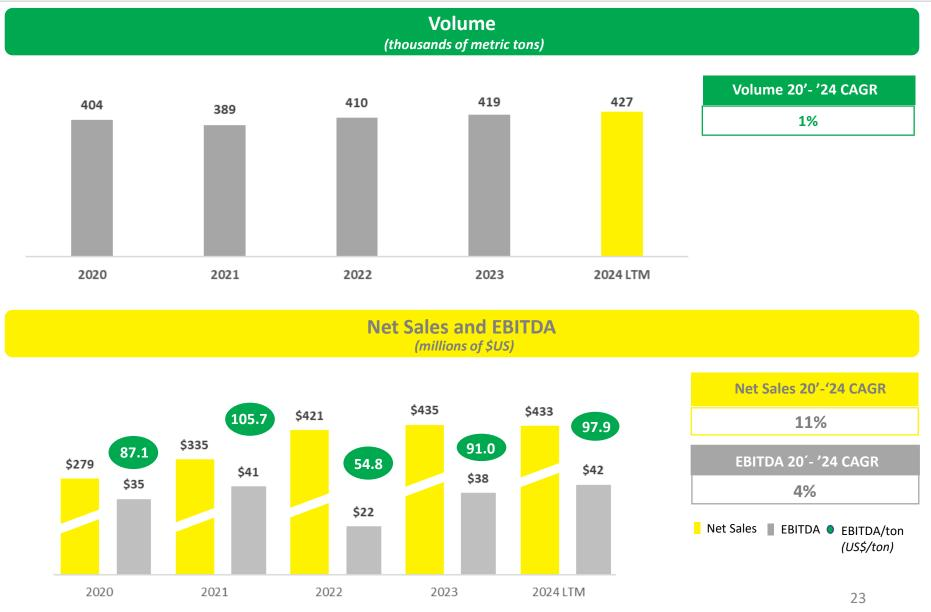
Business Description Summary



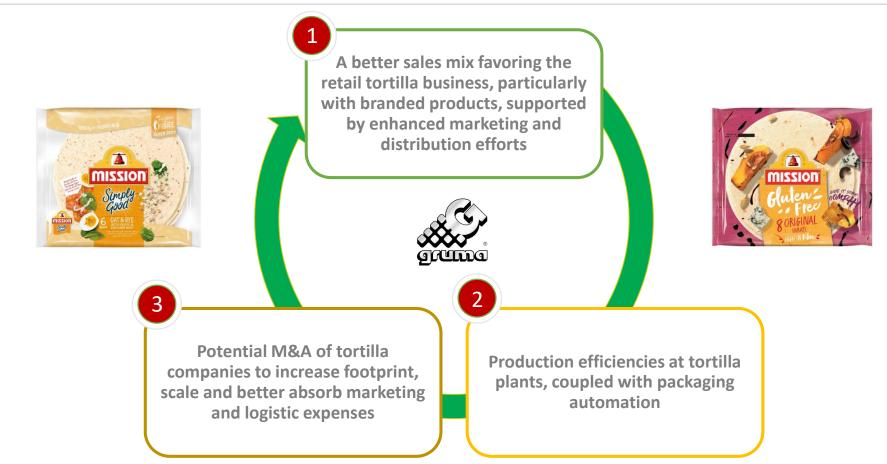
Growth Potential for European Tortilla Market Supported by Three Main Consumer Trends



Incrementally Strong Brand Awareness and GRUMA's Product Quality Have Supported Volumes and Profitability



Improved Profitability in Gruma Europe will Result from:



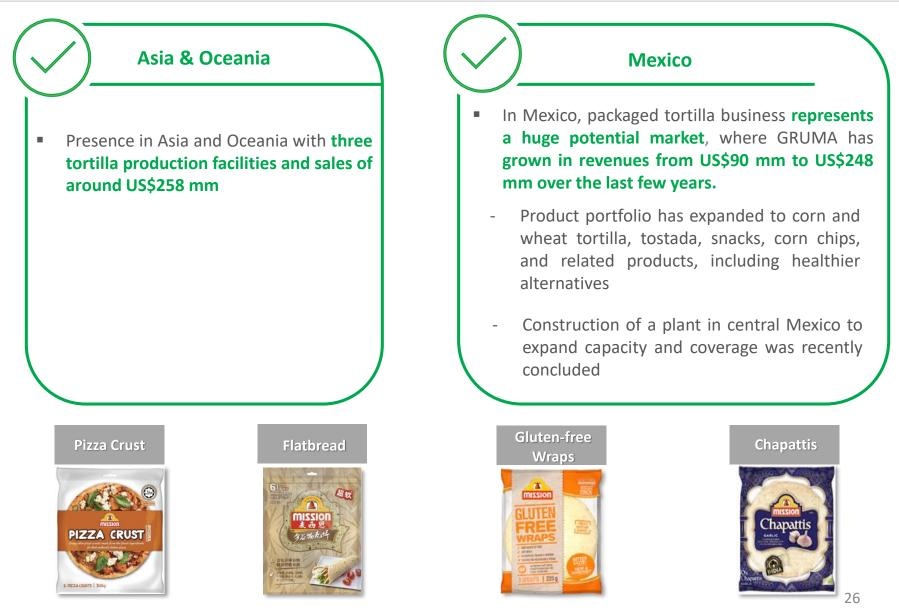






Additional Opportunities

Along with its Three Main Subsidiaries, GRUMA Sees Exciting Opportunities for Tortilla Penetration in Other Growing Markets



Contact Information

Rogelio Sánchez

Corporate Finance VP rsanchezm@gruma.com Tel: +52.81.8399.3311 **Adolfo Werner Fritz**

Head of Investor Relations afritz@gruma.com Tel: +52.81.8399.3324

Desiree Gómez

Investor Relations Senior Analyst desireeg561@gruma.com Tel: +52.81.8399.3349



